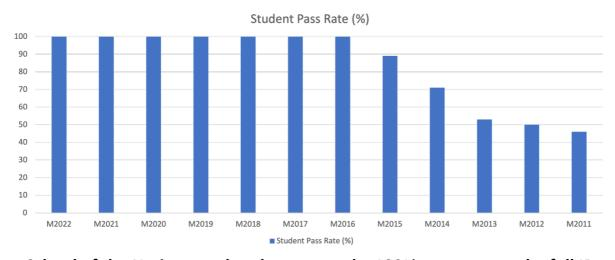


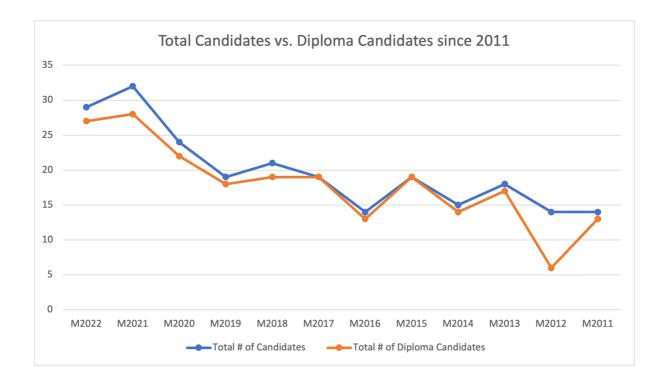


# School of the Nations International Baccalaureate Diploma Program Results May 2022 to May 2013

#### **General Data Year over Year**



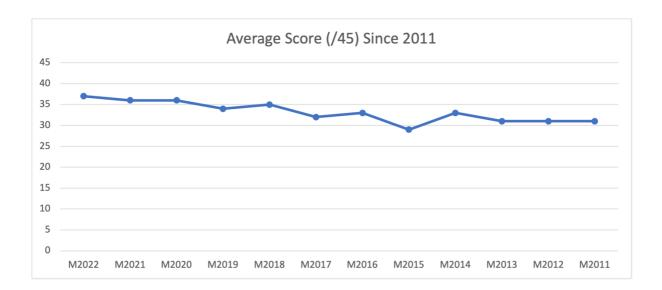
School of the Nations student have earned a 100% pass rate on the full IB Diploma for the last 7 years











| School statistics  |      |
|--|------|
| Number of candidates registered in the session:                            | 29   |
| Number of diploma and retake candidates registered in the session:         | 27   |
| Number of subject entries in the session:                                  | 228  |
| Number of candidates who passed the diploma:                               | 27   |
| Average points obtained by candidates who passed the diploma:              | 37   |
| Highest diploma points awarded to a candidate:                             | 45   |
| Average grade obtained at the school by candidates who passed the diploma: | 5.82 |
| Total number of candidates excluded from statistics:                       | 0    |





| School statistics  |      |
|--|------|
| Number of candidates registered in the session:                            | 32   |
| Number of diploma and retake candidates registered in the session:         | 28   |
| Number of subject entries in the session:                                  | 246  |
| Number of candidates who passed the diploma:                               | 28   |
| Average points obtained by candidates who passed the diploma:              | 36   |
| Highest diploma points awarded to a candidate:                             | 44   |
| Average grade obtained at the school by candidates who passed the diploma: | 5.78 |
| Total number of candidates excluded from statistics:                       | 0    |

### May 2020

| School statistics  |      |
|--|------|
| Number of candidates registered in the session:                            | 24   |
| Number of diploma and retake candidates registered in the session:         | 22   |
| Number of subject entries in the session:                                  | 188  |
| Number of candidates who passed the diploma:                               | 22   |
| Average points obtained by candidates who passed the diploma:              | 36   |
| Highest diploma points awarded to a candidate:                             | 45   |
| Average grade obtained at the school by candidates who passed the diploma: | 5.77 |
| Total number of candidates excluded from statistics:                       | 0    |

| School statistics  |      |
|--|------|
| Number of candidates registered in the session:                            | 19   |
| Number of diploma and retake candidates registered in the session:         | 18   |
| Number of subject entries in the session:                                  | 152  |
| Number of candidates who passed the diploma:                               | 18   |
| Average points obtained by candidates who passed the diploma:              | 34   |
| Highest diploma points awarded to a candidate:                             | 39   |
| Average grade obtained at the school by candidates who passed the diploma: | 5.40 |
| Total number of candidates excluded from statistics:                       | 0    |





| School statistics  |      |
|--|------|
| Number of candidates registered in the session:                            | 21   |
| Number of diploma and retake candidates registered in the session:         | 19   |
| Number of subject entries in the session:                                  | 164  |
| Number of candidates who passed the diploma:                               | 19   |
| Average points obtained by candidates who passed the diploma:              | 35   |
| Highest diploma points awarded to a candidate:                             | 42   |
| Average grade obtained at the school by candidates who passed the diploma: | 5.56 |
| Total number of candidates excluded from statistics:                       | 0    |

### May 2017

| School statistics  |      |
|--|------|
| Number of candidates registered in the session:                            | 19   |
| Number of diploma and retake candidates registered in the session:         | 19   |
| Number of subject entries in the session:                                  | 152  |
| Number of candidates who passed the diploma:                               | 19   |
| Average points obtained by candidates who passed the diploma:              | 32   |
| Highest diploma points awarded to a candidate:                             | 39   |
| Average grade obtained at the school by candidates who passed the diploma: | 5.15 |
| Total number of candidates excluded from statistics:                       | 0    |

| School statistics  |      |
|--|------|
| Number of candidates registered in the session:                            | 14   |
| Number of diploma and retake candidates registered in the session:         | 13   |
| Number of subject entries in the session:                                  | 106  |
| Number of candidates who passed the diploma:                               | 13   |
| Average points obtained by candidates who passed the diploma:              | 33   |
| Highest diploma points awarded to a candidate:                             | 42   |
| Average grade obtained at the school by candidates who passed the diploma: | 5.32 |
| Total number of candidates excluded from statistics:                       | 0    |





| School statistics  |      |
|--|------|
| Number of candidates registered in the session:                            | 19   |
| Number of diploma and retake candidates registered in the session:         | 19   |
| Number of subject entries in the session:                                  | 148  |
| Number of candidates who passed the diploma:                               | 17   |
| Average points obtained by candidates who passed the diploma:              | 29   |
| Highest diploma points awarded to a candidate:                             | 37   |
| Average grade obtained at the school by candidates who passed the diploma: | 4.66 |
| Total number of candidates excluded from statistics:                       | 0    |

### May 2014

| School statistics  |      |
|--|------|
| Number of candidates registered in the session:                            | 15   |
| Number of diploma and retake candidates registered in the session:         | 14   |
| Number of subject entries in the session:                                  | 118  |
| Number of candidates who passed the diploma:                               | 10   |
| Average points obtained by candidates who passed the diploma:              | 33   |
| Highest diploma points awarded to a candidate:                             | 41   |
| Average grade obtained at the school by candidates who passed the diploma: | 5.33 |
| Total number of candidates excluded from statistics:                       | 0    |

| School statistics  |      |
|--|------|
| Number of candidates registered in the session:                            | 18   |
| Number of diploma and retake candidates registered in the session:         | 17   |
| Number of subject entries in the session:                                  | 137  |
| Number of candidates who passed the diploma:                               | 9    |
| Average points obtained by candidates who passed the diploma:              | 31   |
| Highest diploma points awarded to a candidate:                             | 37   |
| Average grade obtained at the school by candidates who passed the diploma: | 4.86 |
| Total number of candidates excluded from statistics:                       | 0    |





| School statistics  |      |
|--|------|
| Number of candidates registered in the session:                            | 14   |
| Number of diploma and retake candidates registered in the session:         | 6    |
| Number of subject entries in the session:                                  | 71   |
| Number of candidates who passed the diploma:                               | 3    |
| Average points obtained by candidates who passed the diploma:              | 31   |
| Highest diploma points awarded to a candidate:                             | 40   |
| Average grade obtained at the school by candidates who passed the diploma: | 4.94 |
| Total number of candidates excluded from statistics:                       | 0    |

## **May 2011** (First Year offering Diploma Program)

| School statistics  |      |
|--|------|
| Number of candidates registered in the session:                            | 14   |
| Number of diploma and retake candidates registered in the session:         | 13   |
| Number of subject entries in the session:                                  | 110  |
| Number of candidates who passed the diploma:                               | 6    |
| Average points obtained by candidates who passed the diploma:              | 31   |
| Highest diploma points awarded to a candidate:                             | 35   |
| Average grade obtained at the school by candidates who passed the diploma: | 5.00 |
| Total number of candidates excluded from statistics:                       | 0    |